



# **3Q 2016 Financial Results**

24 October 2016







# KEY FINANCIAL HIGHLIGHTS & MARKET PERFORMANCE





- FINANCIAL HIGHLIGHTS
- 9 MONTHS FINANCIAL TRENDS
- SECURITIES MARKET OVERVIEW
- DERIVATIVES MARKET OVERVIEW
- ISLAMIC CAPITAL MARKET OVERVIEW

# Financial Highlights



Financial Items	9M 2016	9M 2016 vs. 9M 2015	3Q 2016	3Q 2016 vs. 3Q 2015
Operating Revenue (RM million)	360.2	<b>V</b> 0.6%	111.8	<b>8.4</b> %
Operating Expenses (RM million)	181.4	<b>3.8</b> %	57.8	<b>1.5</b> %
PATAMI (RM million)	143.5	<b>V</b> 3.1%	44.0	<b>1</b> 4.4%
EPS (sen)	26.8	3.3%	8.2	<b>V</b> 14.6%
Cost to Income Ratio (%)	47%	▲ 1 percentage point	48%	▲ 4 percentage points
Annualised ROE (%)	24%	2 percentage points	22%	5 percentage points

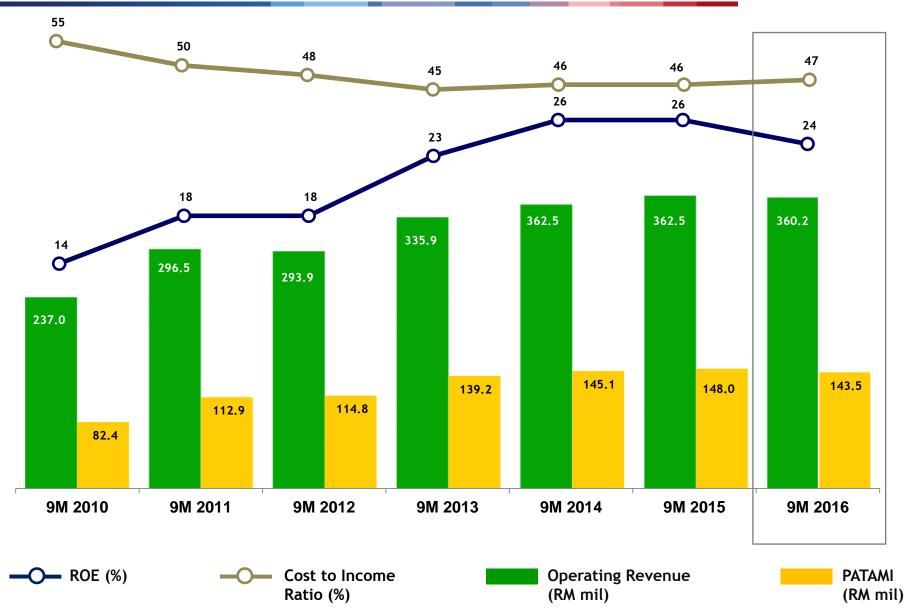
#### 9M2016 vs. 9M2015:

- Operating revenue declined marginally year-on-year due to lower Securities trading revenue. This drop was partially offset by higher revenue from Derivatives and Islamic Capital Markets.
- Cost to income ratio increased marginally by 1 percentage point to 47%, while ROE declined by 2 percentage points.

## 9 Months Financial Trends

Marginal decline in 9M16 financial performance due to market conditions

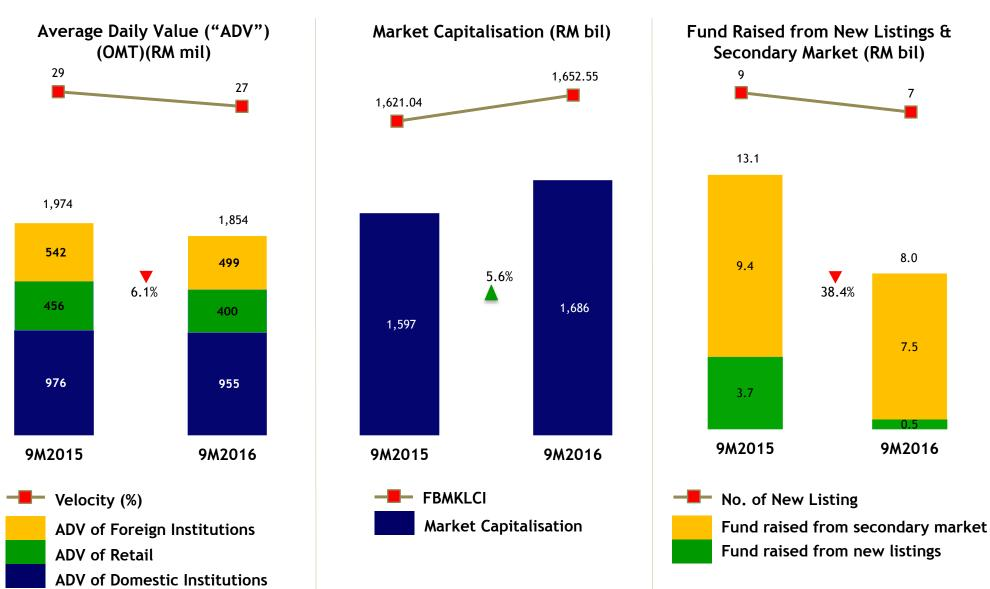




## **Securities Market Overview**

## Performance of ADV influenced by market sentiments

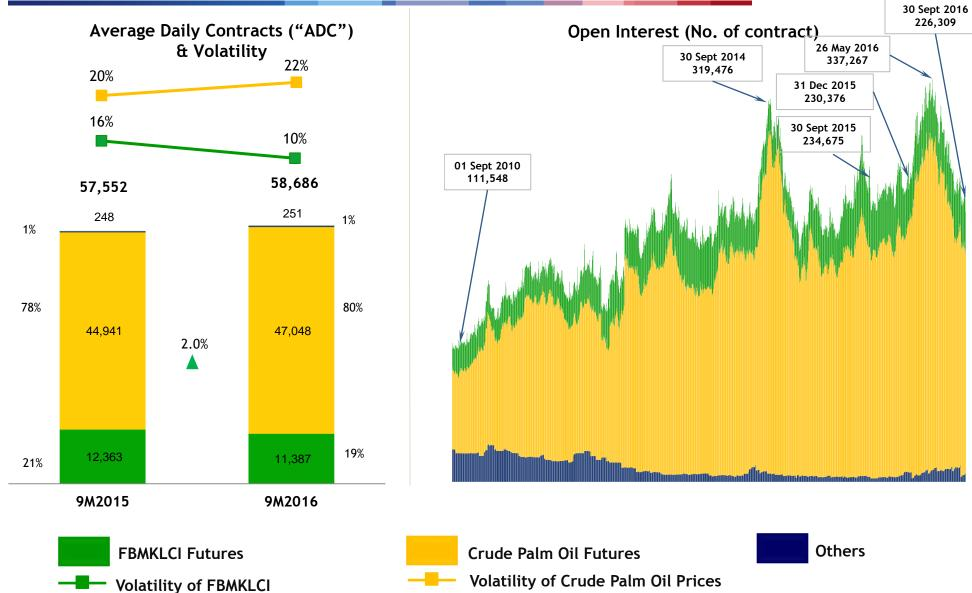




## **Derivatives Market Overview**

## FCPO continues to drive growth in ADC

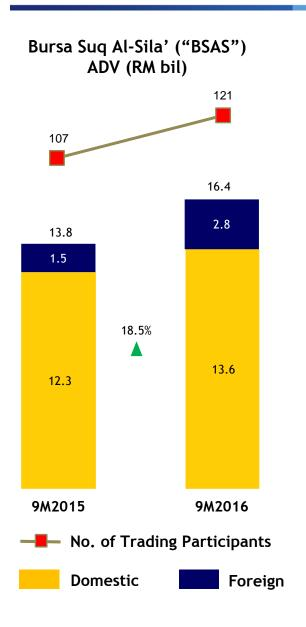


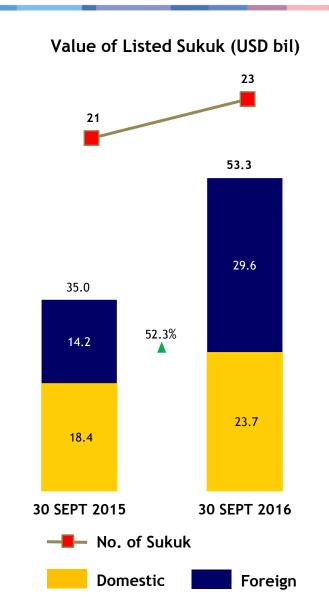


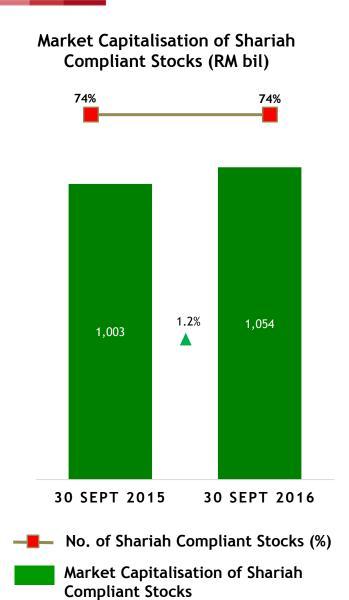
## Islamic Capital Market Overview

Higher BSAS trades contributed by higher acceptance of the trading platform










# **FINANCIAL REVIEW**



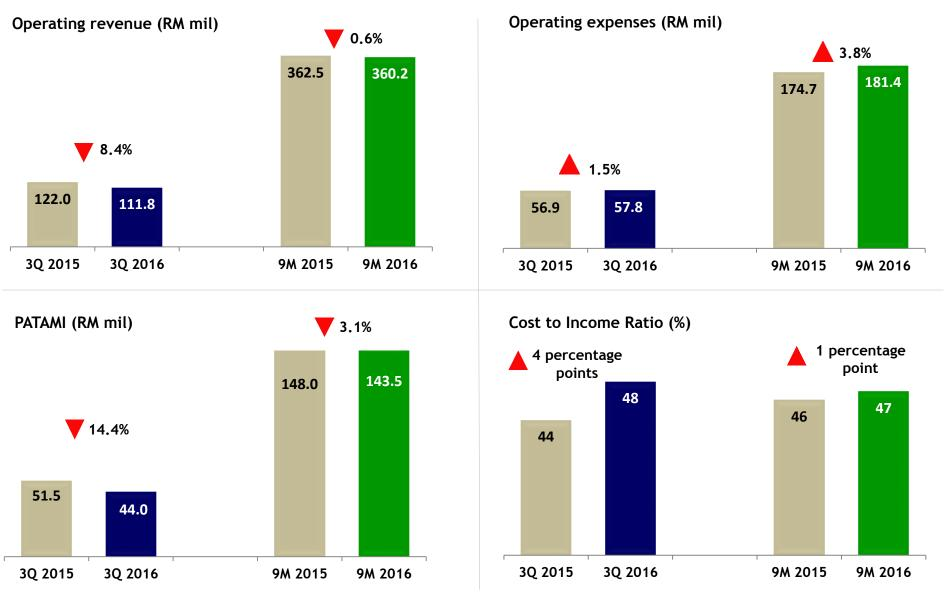


- FINANCIAL SNAPSHOT
- OPERATING REVENUE
- OPERATING EXPENSES

## Financial Snapshot

# 3<sup>rd</sup> quarter market performance affected 9M16 financial performance





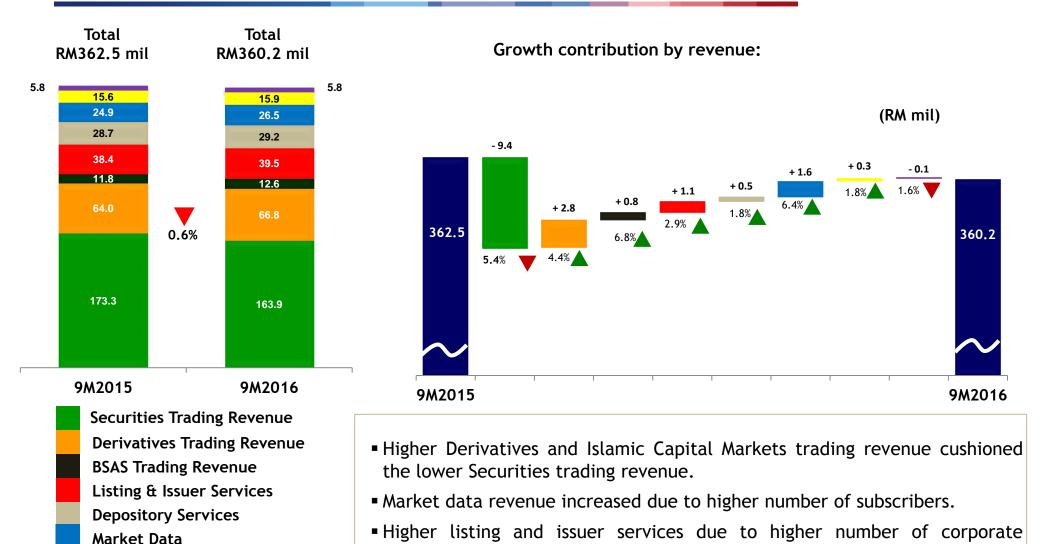
## **Operating Revenue**

Member Services & Connectivity

Other Operating Revenue\*

Growth in non-trading revenue partially offset the decline in trading revenue



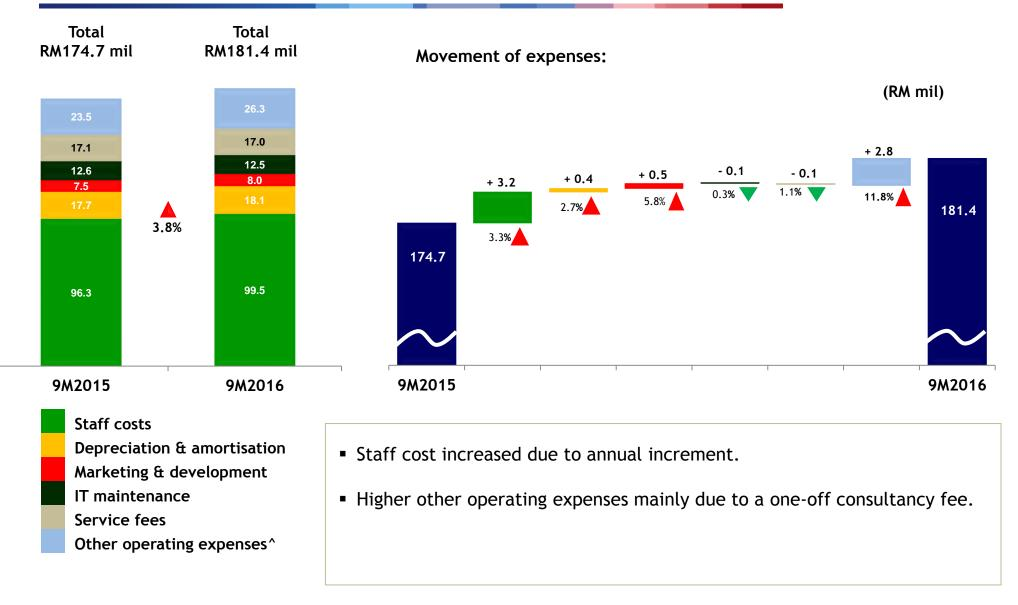


exercises.

## **Operating Expenses**

9M2016 operating expenses increased 3.8% YoY





Note<sup>^</sup> - Other operating expenses include building maintenance, administrative expenses and CDS expenses.

## **FOCUS AREAS & CONCLUSION**





- Highlights of 9M2016 Initiatives
- Focus Areas
- Moving Forward

## Highlights of 9M2016 Initiatives



SI 1

Create a More Facilitative TRADING ENVIRONMENT



Facilitate More
TRADABLE ALTERNATIVES



Reshape
MARKET STRUCTURE &
FRAMEWORK



REGIONAL MARKETPLACE with Global Access (Centre of ASEAN)

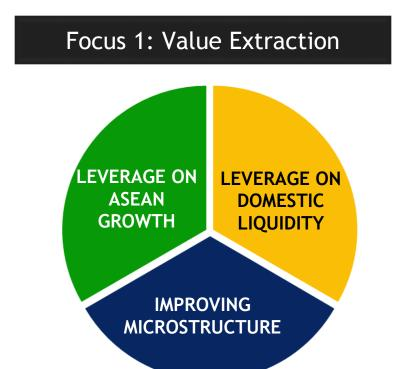
- Extended "Green Lane Policy" to eligible futures brokers & eligible general clearing participants.
- Enabled multi-currency fixed income instruments in web-based Electronic Trading Platform.
- Launched call and put warrants over the Standard & Poor's 500 Index.
- Launched enhanced 3-Year, 5-Year and 10-Year Malaysian Government Securities Futures contract.
- Launched Bursa Malaysia-*i* the world's first fully integrated Islamic securities exchange platform.

- Amended Listing Requirements to raise the standards of disclosure of Corporate Governance practices.
- Launched the Equities Margining Framework.

- Launched FTSE4GOOD ASEAN 5 Index.
- Signed MoU with Taiwan Stock Exchange to undertake joint study to explore capital market opportunities.
- Signed MoU with Indonesia Stock Exchange to collaborate on Islamic financial market.

### **Focus Areas**







Create a More Facilitative TRADING ENVIRONMENT

Facilitate More TRADABLE ALTERNATIVES

SI 2

Reshape MARKET STRUCTURE & FRAMEWORK

SI 3

REGIONAL MARKETPLACE with Global Access (Centre of ASEAN)

**SI 4** 

## **Moving Forward**



### SECURITIES MARKET

- The Securities Market performance continues to be influenced by global and local economic and market developments.
- Domestic liquidity continues to provide support to the equity market given Malaysia's resilient and strong economic fundamentals.

#### **DERIVATIVES MARKET**

• Derivatives Market activities will continue to be influenced by volatility in commodity prices and the FBM KLCI.

#### ISLAMIC CAPITAL MARKET

- Transactions on Bursa Suq Al-Sila' are expected to be sustained with the demand for Murabaha contracts to aid liquidity management.
- The introduction of Bursa Malaysia-i, the world's first fully integrated Islamic securities exchange platform, is expected to further attract a wider pool of both domestic and foreign investors.

The Exchange remains cautiously optimistic on its performance for the year, and shall continue with its initiatives in making the Malaysian equity and derivatives markets more attractive and vibrant.

## **APPENDICES**

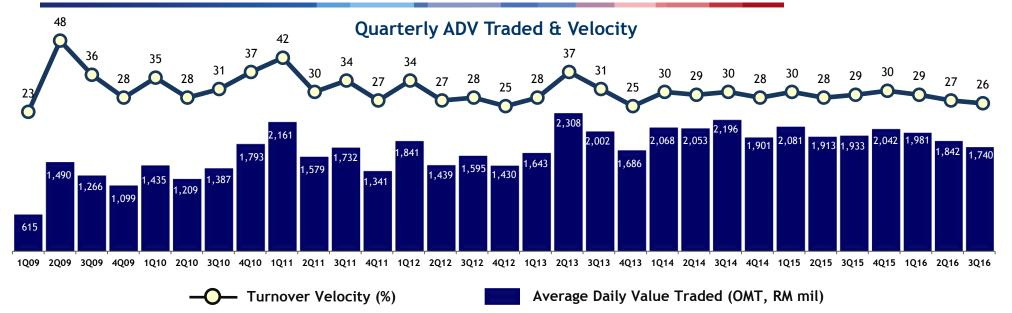


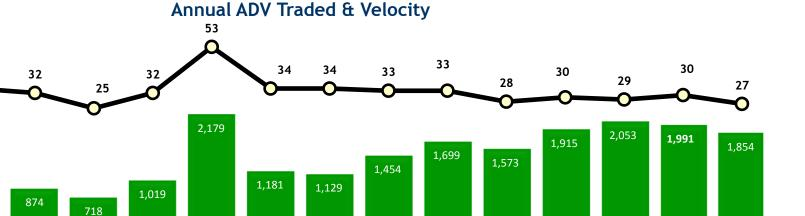


## **Securities Market Trading Activity**

**Turnover Velocity (%)** 





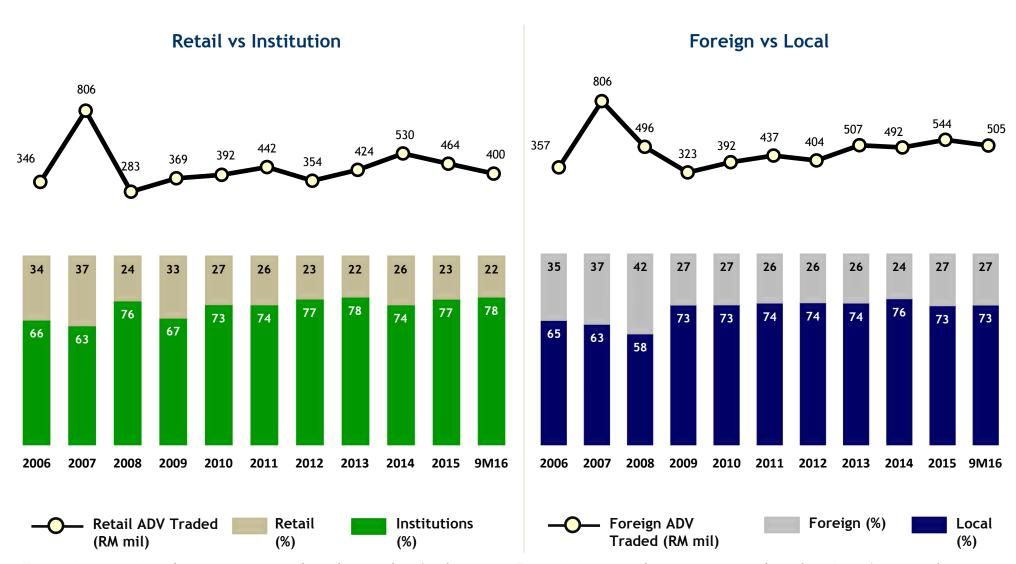


Average Daily Value Traded (OMT, RM mil)

9M16

## **Securities Market Trading Participation**



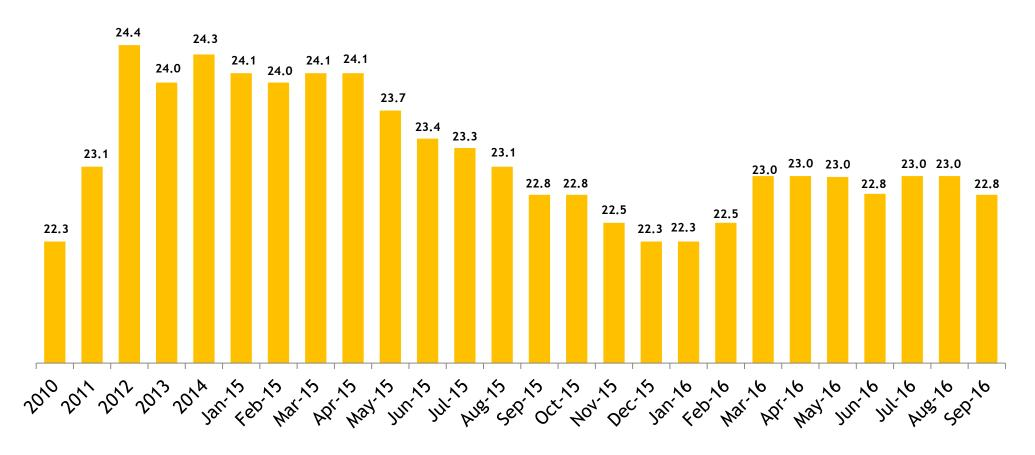


From 2006 to 2009, the statistics were based on Brokers' submission. From 2010 onwards statistics were based on Bursa's internal system.

## Securities Market Foreign Ownership



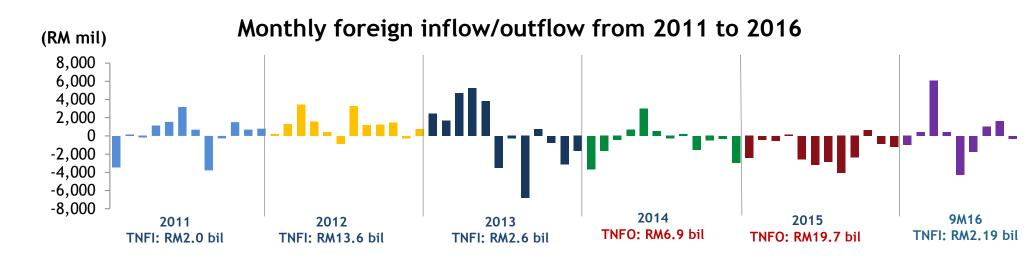
### Based on Market Capitalisation (%)

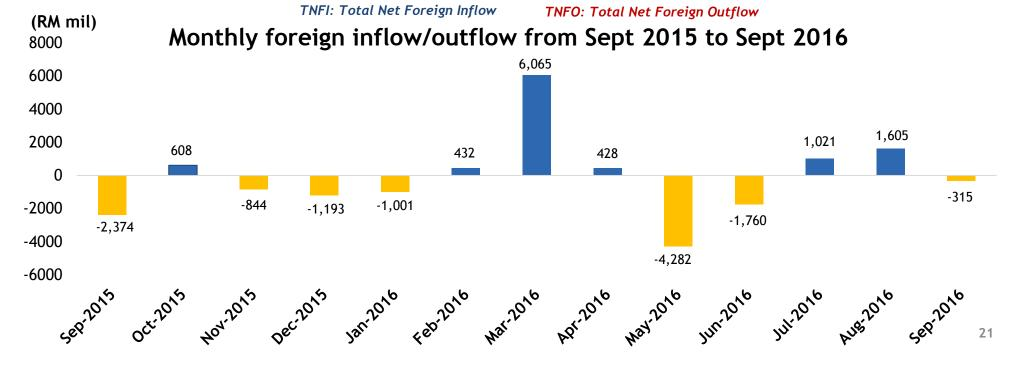


**Note:** Previously, foreign shareholdings are computed based on the investor's country of incorporation. To be more reflective of the actual foreign shareholdings in the equity market, from January 2016 onward, the foreign shareholdings are computed based on the nationality of investors. On this basis, we have adjusted all the numbers above accordingly.

## Foreign Inflow/Outflow

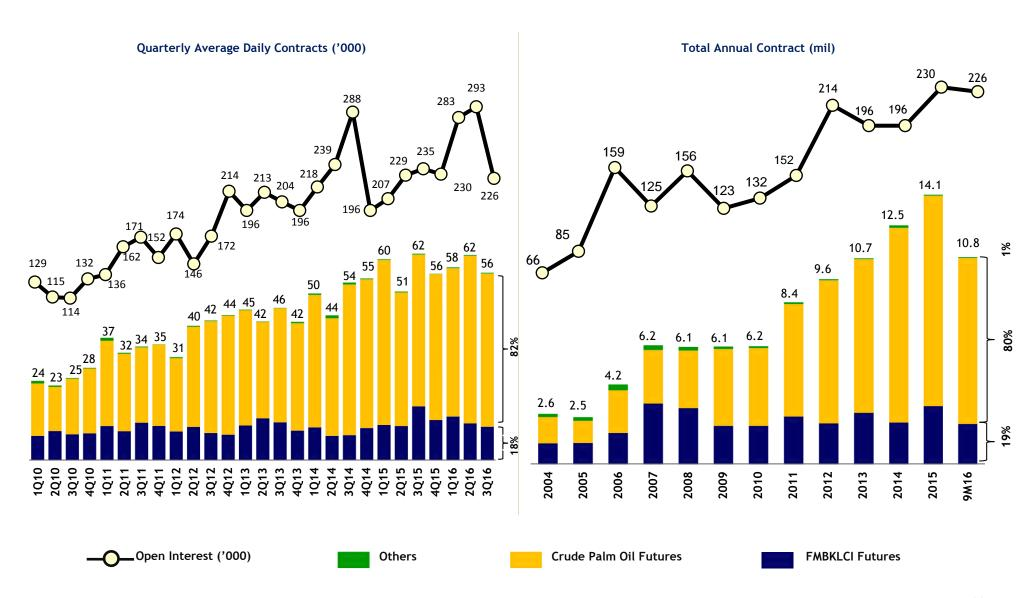






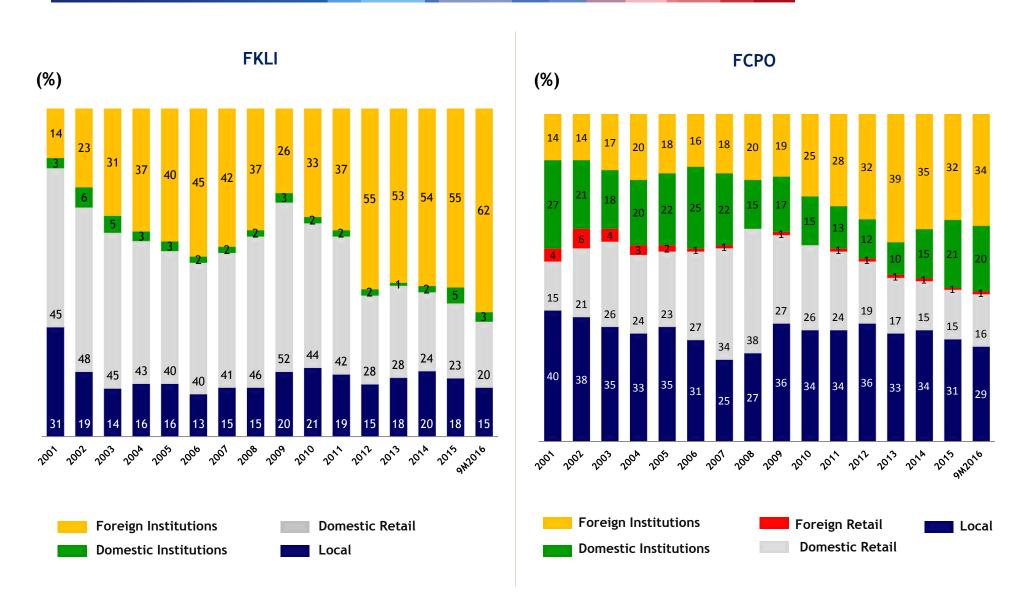
# **Derivatives Market Activity**





# **Derivatives Market Demography**

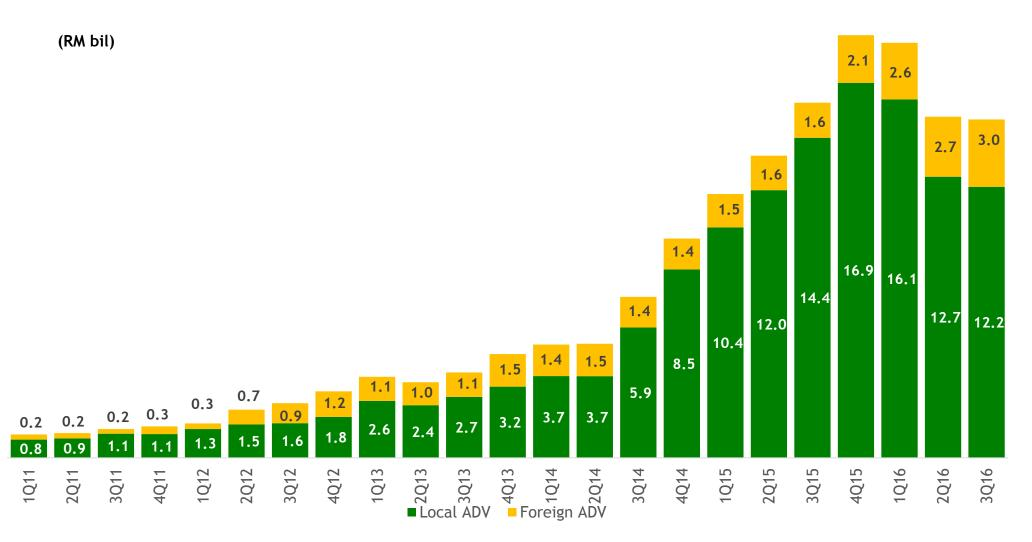




# **Islamic Capital Market Activity**



## BSAS Average Daily Value





#### INVESTOR RELATIONS CONTACT INFORMATION

RASMONA ABDUL RAHMAN rasmona@bursamalaysia.com 603-2034 7175

ADRINA CHE AHMAD adrina@bursamalaysia.com 603-2034 7488

RAFIDAH AZIZ rafidahaziz@bursamalaysia.com 603-2034 7262

E-mail: ir@bursamalaysia.com

#### Disclaimer:

Bursa Malaysia and its Group of Companies (the Company) reserve all proprietary rights to the contents of this Presentation.

Whilst the Company endeavours to ensure that the contents in the presentation booklet are accurate, complete or have been obtained from sources believed by the Company to be accurate and reliable, neither the Company nor the Presenter make any warranty, express or implied, nor assume any legal liability or responsibility for the accuracy, completeness or currency of the contents of this Presentation.

In no event shall the Company be liable for any claim, howsoever arising, out of or in relation to this presentation booklet to the recipient of this presentation booklet and/or to any other third party.

© Bursa Malaysia 2016